

Expenditure on social benefits in Switzerland, in 2018

CHF 177 billion



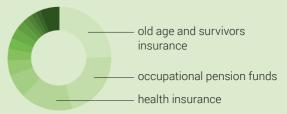
CHF 76 bn



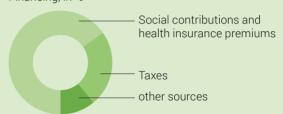
CHF 56 bn Sickness/health care

CHF 14 bn

By social protection schemes, in %

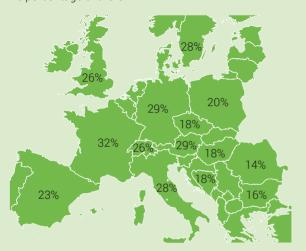


Financing, in %



Expenditure on social benefits in Europe, in 2017

As percentage of the GDP



Per inhabitant, in CHF PPP (2017)



Sources: FSO - Total social security accounts; Eurostat - European system of integrated social protection statistics