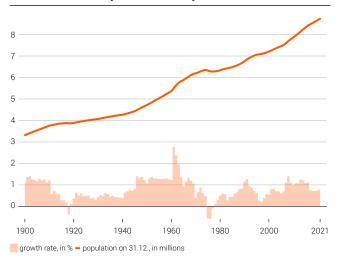


### Switzerland's population in 2021

#### **Population**

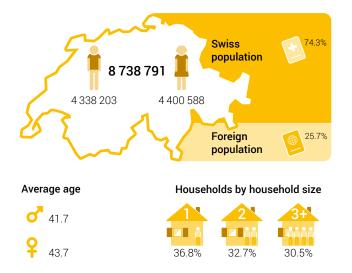
#### In terms of population growth, Switzerland is a dynamic country



Sources: FSO - ESPOP, RFP, STATPOP

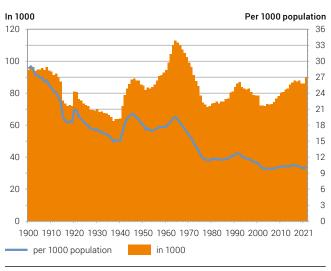
© FSO 2022

## In 2021, Switzerland had 8.7 million inhabitants compared with 6.8 million in 1990



#### Births and fertility

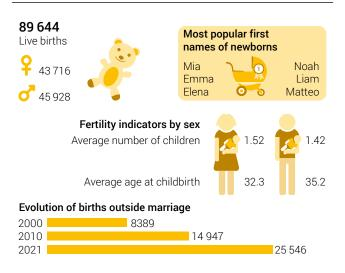
### Each successive generation is smaller than that of its parents



Sources: FSO- BEVNAT, ESPOP, STATPOP

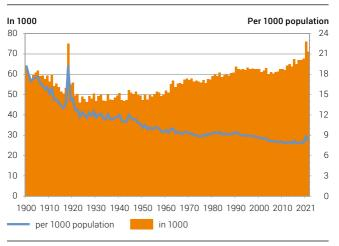
© FSO 2022

### In 2021, more than one birth in four took place outside marriage



#### Deaths and mortality

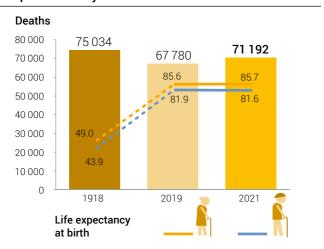
The fight against infectious diseases, the general improvement in living conditions and the development of medical techniques reduced mortality over the course of the 20th century



Sources: FSO - BEVNAT, ESPOP, STATPOP

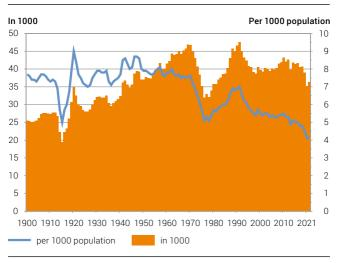
© FSO 2022

### Life expectancy at birth has increased despite the many deaths in 2021



#### Marriages and registered partnerships

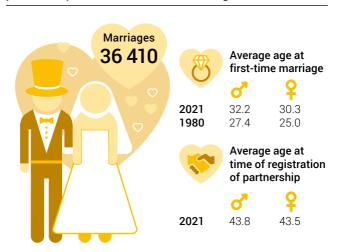
### The institution of marriage is declining in favour of other forms of living together



Sources: FSO - BEVNAT, ESPOP, STATPOP

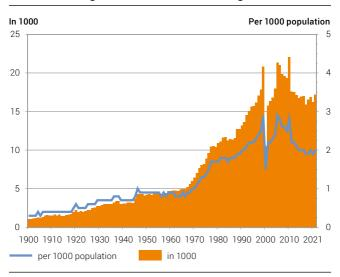
© FSO 2022

### On average, persons who enter a registered same-sex partnership are older than those who get married



#### Divorces and dissolved partnerships

### A record number of divorces was recorded in 2010 with 22 100 legal dissolutions of marriage



Sources: FSO - BEVNAT, ESPOP, STATPOP

© FSO 2022

# The average length of marriage at time of divorce is increasing due to the fact that many divorces take place after 20 years or more of marriage

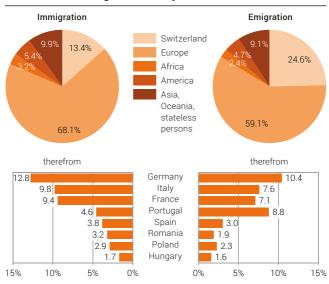


8408

8751

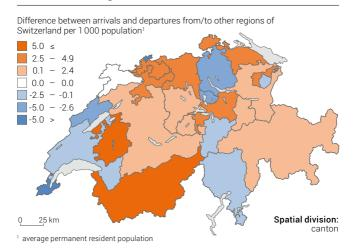
#### International and internal migration

### One in seven persons arriving in Switzerland and one in four leaving the country are Swiss nationals



Source: FSO – STATPOP © FSO 2022

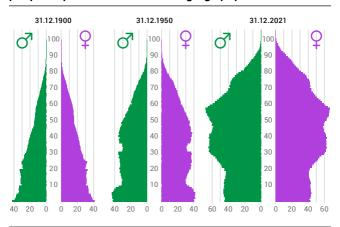
#### Net internal migration, 2021



Source: FSO – STATPOP © FSO 2022

#### **Ageing**

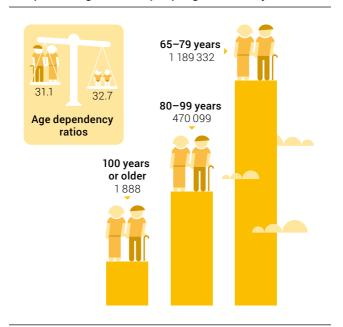
### There are ever fewer young people and ever more older people dependent on the working-age population



Sources: FSO - FPC, STATPOP

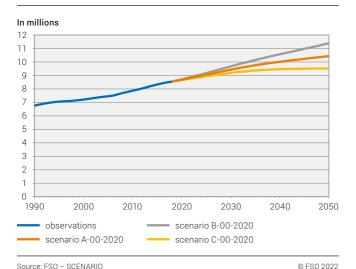
© FSO 2022

#### The percentage of older people grows each year




#### Population projections

### To a greater or lesser extent, the population will continue to increase until 2050



### In 2050, there will be roughly two working-age persons for each retirement-age person



Published by: Federal Statistical Office (FSO) Information: Federal Statistical Office (FSO),

Demography and Migration DEM

info.dem@bfs.admin.ch, tel. +41 58 463 67 11

Editor(s): Athena Krummenacher, FSO; Fabienne Rausa, FSO

Contents: Demography and Migration Section DEM

Series: Swiss Statistics Topic: 01 Population

Original text:

French Translation: FSO language services

Layout: PUB section, Publications and visual design

Graphics: PUB section, StatChart Maps: PUB section, ThemaKart Online: www.statistics.admin.ch Print: www.statistics.admin.ch

Federal Statistical Office, CH-2010 Neuchâtel, order@bfs.admin.ch, tel. +41 58 463 60 60

Printed in Switzerland FSO. Neuchâtel 2022

Copyright: Reproduction with mention of source authorised.

FSO number: 1155-2100

The information in this publication contributes to the measurement of the Sustainable Development Goals (SDGs).



#### The MONET 2030 indicator system

www.statistics.admin.ch → Look for statistics → Sustainable development → The MONET 2030 indicator system

